Arizona Department of Transportation



INTERMODAL TRANSPORTATION DIVISION Construction Group

CONSTRUCTION BULLETIN 03-02

To: District Engineers Construction & Materials Orgs Consultant Contract Administrator William Higgins, State Engineer Dan Lance, Deputy State Engineer, Valley Transportation Doug Forstie, Deputy State Engineer, Operations Date: August 28, 2003

From: Julio Alvarado, Assistant State Engineer, Construction

Subject: Supplemental Agreement Tracking System (SATS) Implementation

Supplemental Agreement Tracking System (SATS) Implementation

The new system to develop and track Supplemental Agreements (SATS) was initiated as of Monday, August 25, 2003. There is also a "Getting Started Guide to SATS" on the ADOT website at http://www.azdot.gov/Highways/ConstGrp/construction_manual/pdf/SATSUserGuide.pdf.

The policy governing Supplemental Agreements, based upon the Standard Specification Sections 104.02 and 109.04, has not changed. However, the business practice or procedures for accomplishing the tasks has changed.

Benefits of this new centralized, automated system are:

- Provides for uniform documentation;
- Allows for tracking of project contingency costs;
- Provides enhanced reporting capabilities, trend analysis and oversight;
- Allows for improved viewing opportunities of the various components of each supplemental agreement;
- Provides feedback to the development process to improve the quality of the plans and specifications.

Please note that a significant change is that the document will be created by the originator. The system will allow for any changes to be made prior to importing the document into CPE.

Only the Resident Engineer (RE) or his designee can authorize and import the document. **DO NOT import prior to sign-off by both the RE and the Contractor.**

In all cases, after importation of the Supplemental Agreement, *only* the Org RE or Office Manager is authorized to fill in the dates on the approval screen for the applicable Supplemental Agreement.

Adjustments to Active Projects

The new system may not reflect all previously processed Supplemental Agreements. This is due to the fact that not all supplemental agreements were input similarly and presented programming difficulties. Therefore, it is very important for the RE and Office Manager to carefully check all their projects to ensure all Supplemental Agreements have been picked up in the new system.

The total net dollar amount of supplemental agreements by type (letters of agreement, change orders and force accounts) must agree to what was previously authorized. If they do not agree, a net dollar adjustment by type will have to be entered.

Also, all active projects will require information input for their previously processed supplemental agreements. An active project is defined as those projects where no Final has been received in Field Reports by September 26, 2003.

All these active projects will require the RE to go back into their projects to provide additional information. New categories requiring information input are Additional Approved Amount, Reason Code, Prime Designer, Subtype, Escalation Process Used and Resolution Level. Updating of this information on active projects should be completed by October 26, 2003. At that time the adjustment capability will be removed from the system.

Attached to this Construction Bulletin are two documents to assist you with the steps you will have to go through to accomplish the adjustments and also to save a sequential Supplemental Agreement number in the system prior to having complete information for processing.

Attachment A is the Supplemental Agreement Tracking System (SATS) Implementation Guide to walk you through:

- Logging on to the SATS program
- Adjusting the net dollar amount and inputting new field information on converted data
- How to save a Supplemental Agreement number prior to completion of the document

Attachment B is a flow chart to assist you in ascertaining which Reason Code is most appropriate for classifying a particular Supplemental Agreement.

Thank you for your patience and efforts as this change is undertaken.

Note: This Construction Bulletin will be posted the week of September 2nd on the Construction Group web page and applicable pages in the Construction Manual will be updated in the near future to reflect the changed procedures. Classes on SATS and CPE II are in development stages and will be offered very shortly as well.

Attachments

1.0 Overview

The Supplemental Agreement Tracking System (SATS) Implementation Guide will assist the ADOT User in performing the following tasks:

- Logging Into the SATS System
- Adjusting the Net \$ Amount and Inputting Missing Data
- How to Save a Supplemental Agreement for Future Use

2.0 Login

The ADOT User can access the SATS Application through their ADOT imaged system by double clicking on the FAST System Desktop Icon:

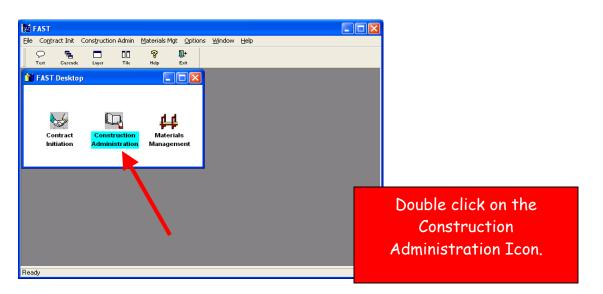


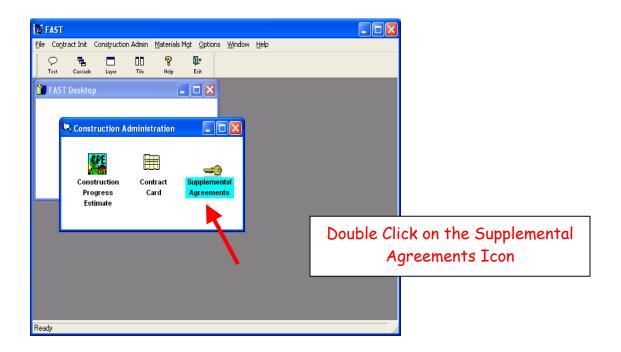
Desktop.lnk

A "Data Server Login" window will appear. The user should then input their password. The following fields will already contain pre-filled information: User ID, Database and Server fields. Once the password is entered the user should Select 'OK"

323	

d	
stsql1	1
Cancel	
	stsql1 Cancel





3.0 Adjusting the Net \$ Amount and Inputting Missing Data

The converted Supplemental Agreements may have incorrect totals. Based on how the Supplemental Agreement was created in CPE will determine how totals should be modified.

When a Supplemental Agreement was built in CPE the user had several options which affected how the data was converted. The cost adjustment feature in CPE will cause some discrepancy totals with the converted data. If a user made reference to a Supplemental Agreement in a sub-item then that sub-item will appear in the Supplemental Agreement report generated in CPE. If the sub-item was not referenced when the CPE data was converted the total in SATS will not reflect the total Supplemental Agreement amount. Therefore a modification must be made to ensure that the amounts match in each system. Note: Existing Supplemental Agreement numbers converted will be shown under the Document number field exactly as originally input. Any new Agreements input in SATS will begin with 1001 and shown under the SATS document number field.

New Supplemental Agreements input into SATS (for projects without previous Supplemental Agreements) will be shown under the SATS Document number field beginning with 01.

	📽 Supplemen												PX	<						
	File Reports C		low <u>H</u> elp C Text	Fa Cascade	Layer	00 Tile	% Help	∏+ Exit		 		/			Sele	ect t	the t	racs i	ŧ	
	Copen/Find Trad Proje Project Ila	:s #											_							
	<u>Ein</u>	npe	Clea Doc#A			mergency proval Dat		Requ	lest		 [Tł	ne p	roje	ect #	ŧ wil	ll be	gene	erated	L
Existi Supplem Agreen	nental	<	<u></u>	lose																

To check the Supplemental Agreement the User will need to Select the Tracs #

Supplemental Agreement Tracking System (SATS) Implementation Guide

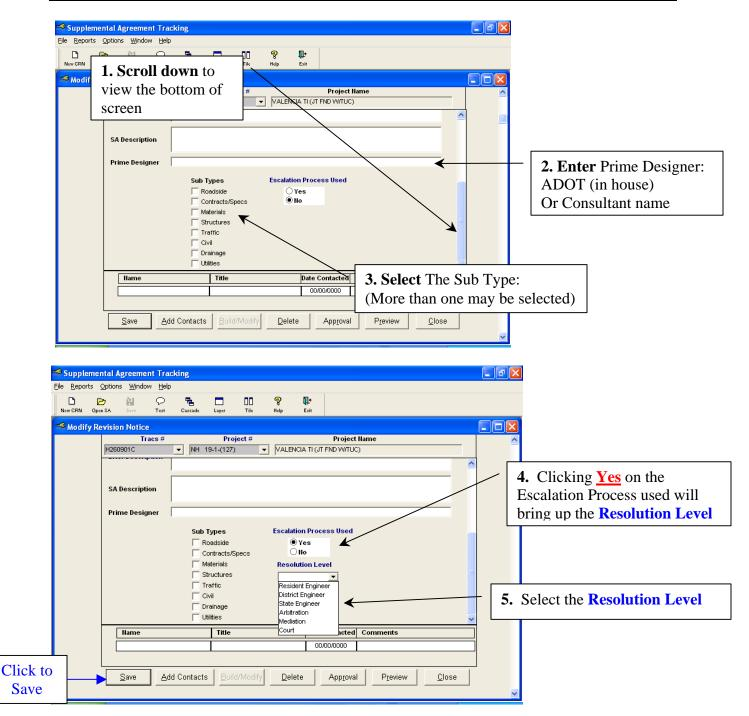
		A <mark>greement T</mark> is <u>W</u> indow <u>H</u>							
New CRN	Dpen SA	Save Te	-	Layer	II Tile	% Help	∏+ Exit		
See Open									
	Project # ect Name	H260901C NH 19-1-(127 VALENCIA TI (Select the ty	pe of Supplemental Agreement
	туре <u>F</u> ind	Change Order Force Accoun Letter of Agre Procedural Ch	t ement	*					Calasta at Constants
Doc	ument #	SATS Doc #	Agreement Type CO	Ар 1	mergency proval Date 0/30/2002		Requ a's gor		Select each Supplemental Agreement to Modify
		6	co	1	1/06/2002				Note: Review <u>all</u> supplemental agreements for updates and/or
	OK		<u>C</u> lose						dollar modifications

Then the Modify Revision Notice (Contract Revision Notification) Screen Appears

Supplemental Agreement Tracking - [Modify Revision Notice]	
5년 File Reports Options Window Help	_
New CRN Open SA Sive Text Cascade Layer Tile Help Exit	
Contract Revision Notification	
New number in SATS	
tractor Contract Amt Add'l Approved Cont % Total Adj % Total Cont Amt OPMENT, LLC \$17,261,957.66 % % % \$.00 Agreement Type Document Ilum \$ATS Doc Ilum Emergency Approval Dt	Update the noted fields:
Change Order Otimotic Difference of Contract Original Amt Percentage of Contract Accumulated Amt Accumulated % of Contract	Additional Approved (Dollars) Emergency Approval Date
Converted Costs 10,962,57 0.06 % \$2,271.77 0.01 %	Reason Code (Refer to Attachment B)
from CPE Chain Link Fence & Gate	
scription	Verify the following field:
SA Description	Brief Description
Hame Title Date Contacted Comments	
000000000	
Save Add Contacts Build/Modify Delete Approval Preview Close	

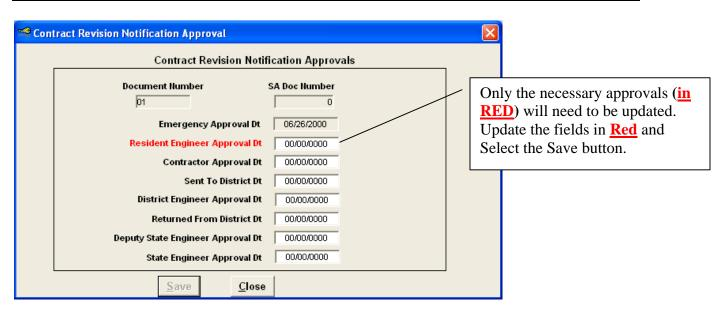
Supplemental Agreement Tracking System (SATS) Implementation Guide

Created: August 26, 2003

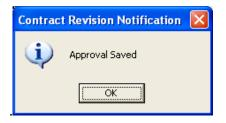


Note: If an escalation process is used Select the **Yes** button. This will enable the resolution field. Notice that the **Build/Modify** button is unavailable. In order to enable this button click on the **Approval** button. Once the **Approval** Button is enabled the Contract Revision Notification Approval Screen Appears

Supplemental Agreement Tracking System (SATS) Implementation Guide



The approval saved window appears. Select **OK**, and then **Close** to continue



				acking - [M	o dify Re	vision N	otice]					_ 7 🛛		
			<u>W</u> indow				~	_	1			- 8 ×		
New CRN	Open		Ç ⊤ext	Cascade	Layer	00 Tile	💡 Help	∏+ Exit						
					<u> </u>		Davia		tification			^	J	
	Г		Tracs #			ect#	Revis	sion No	tification Project Name					
	I	H260901C		▼ NH 1	9-1-(127)			ENCIA TI (JT	T FND W/TUC)					
			Contracto	er -	Contra	et Amt	Add'l	Approved	:l Cont% Total Adj% To	otal	Then	select t	he Build/Modif	y
		KE & G DE		IT, LLC	\$17,	261,957.66							dify the amount.	
		Agreeme	ent Type	Docume	nt Num	SATS D	oc Num	Emerge	ency Approval Dt				5	
		Change O	rder 💌] 01		0		6	6/26/2000 Void	id This SA	III			
		Origina		Percent	age of C		A		ed Amt Accumulated % of C	Contract				
		\$10	,962.50		.06 %	6		\$2	2,271.77 0.01 %					
		Reason (Code	0					-					
		Brief Des	cription	Chain Link F	ence & Ga	te								
									/					
		SA Descr	iption					_/						
	F	Name	-		Title			Date	Contacted Comments					
								00	0/00/0000					
							\square							
		<u>S</u> ave	A	d Contacts	Build	d/Modify	De	lete	App <u>r</u> oval P <u>r</u> eview		ose			
		۵.										~		
			ment Tr											
File Repo	nis <u>c</u>		Pinnom Te	∾ ₽		00	?	∏ +		~	Vorif	w what	ner Federal Aid	
New CRN	Open			Cascade	Layer	Tile	8 Help	Exit				_		
🚅 Chan	ige Oi	der Buil	d										eral Aid and	
			Arizon	a Department	of Transp	ortation - Ir	ntermoda	il Transport	tation Division		correc	a n nec	essary.	
					Chang	e Order	Build							
					Change O			01				1		
		H260901		roject No: N					g: 8131 Tucson					
	ect IN: ral Aid	ame: VA	LENCIA		WTUC)	Contra	ictor: P	(E&GD	EVELOPMENT, LLC		~			
	Federa	I Aid	\checkmark											
Requ	uest										/	Click	on the Preview	/
Chain	i Link Fi	ence & Gat	e									butto	n to modify the t	otal.
											_/ 💌			
						e supplen		-	t and then click the appropria	ate item.	/	1		
Sec	_	m Nbr L1 20002	_	Desc LINK FENC	ription	- 4 (40%)		Unit	Rate +/- QTY 7.50 1,275.000	/	/			
		20002		LINK FENC				L.FT. EACH	1,400.00 1.000	/				
		Extens	ion of con	tract time is	authoriz	ed for	da	ys as a re	sult of this supplemental ag	reement.]		
A	dd Ite	ms	<u>S</u> ave	An	p <u>r</u> oval	Add	Sublter	n D	elete Item Preview		<u>C</u> lose			
												·		
	_						-				-			

Once you select **Close** the Modify Revision Notice (Contract Revision Notification) Screen Appears.

The adjustment screen will appear. If the supplemental agreement needs an adjustment the **Adjustment** button will become available.

	🗁 Open SA	Save.	♀ Text	Cascade	Layer	Tile	😵 Help	∏+ Exit				
Print	Supplem	ental Agr	reemer	ıt								
												_
				Ariz	zona Dej	partment	of Trans	portation	- Intermodal Tra	ansportati	on Division	
						s	upplem	ental Ag	reement			
							8/	25/2003				
							Chan	ge Order	No 01			
		Tracs N	o: H260	901C	Proje	ct No: 1	JH 19-1-(127)	Org: 8131		Tucson	
		Project	Name:	VALENCIA	TI (JT FND	W/TUC)		Contracto	r: KE & G DEVELC	PMENT, LL	с	
		Feder	ral Aid									
	\boxtimes	Non-F	ederal	Aid								
		quest: in Link Fen	nce & Ga	te								
	Re	ason:										~
						Ш						> .::
Enter	Signature	e Title to	Repla	nce Distri	ct Engir	ieer, Th	en Pres	s Apply I	abel			
								1	age A <u>d</u> justm	ont P.	int <u>C</u> los	

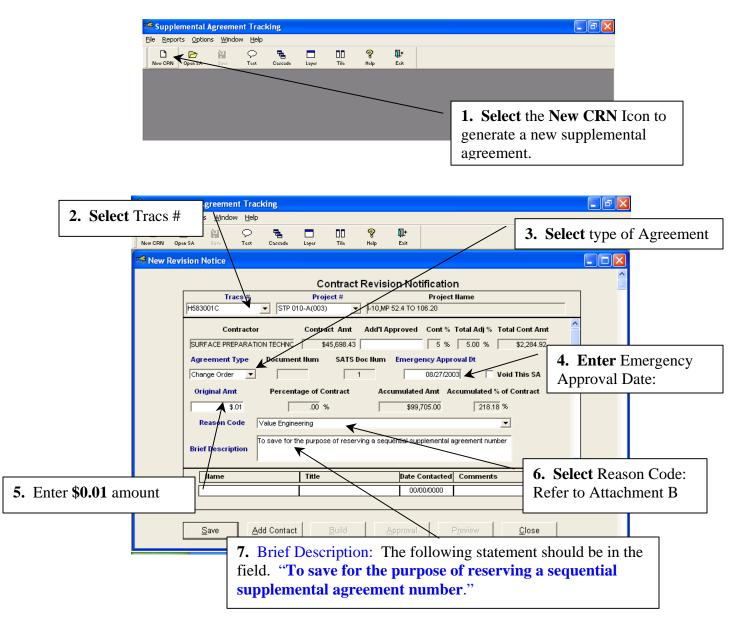
Note: If the Adjustment is available click on the Adjustment button and the following screen will appear. Match what the actual Supplemental Agreement total (Hard Copy) should be by entering the Net Dollar Adjustment. If the Adjustment button is unavailable no further adjustment action is necessary to the supplemental agreement.

 Enter Amount Neces	sary to Correct Total]:		1
		11	11	
		1.		1
		1.1		
 \$.0	U III	1.	• •	
 		1 ·	• •	
		1.1		
 		÷ •	• •	
 		• •	• •	
 		• •	• •	
 · · · · · · · · · · · · · · · · · · · · · ·		• •	• •	
 ··	Class 1111	• •	• •	
UN PA	Close [• •	

Continue this process for all Supplemental Agreements

4.0 How to Save a Supplemental Agreement for Future Use

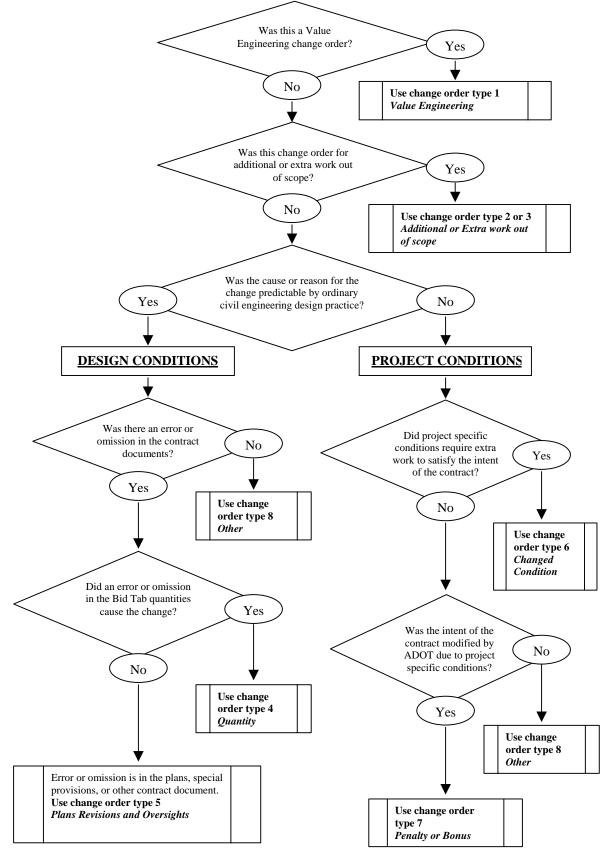
The reason to save Supplemental Agreements for future use is to retain the sequential numbering order of the Agreement. Each supplemental agreement can be processed regardless of the order of completion. To generate a new number begin by clicking on the New CRN button.



Eile <u>R</u> eports <u>C</u>		sip P		ŝ tr				
New CRN Open			Project #	Holp Exit			/[Scroll down to view bottom of screen
			btypes Roadside Contracts/Specs Materials Structures Traffic Civil Drainage Utilities	⊖ Y ● N	Process Used es o			
	Hame	Add Contact	Title		te Contacted Comments 00/00/0000 val Preview	Close		Click to Save Supplemental Agreement

All fields with Blue need to have data before any Supplemental Agreement can be saved. Click on **Save** then **Close**. The Supplemental Agreement can be now be modified at a later date when more information becomes available.

CHOOSING A REASON CODE



Attachment B